RNEW VanEck Green Infrastructure ETF



Fund Details

Fund Ticker	RNEW
Intraday NAV (IIV)	RNEWIV
Index Ticker	IUGIMWT
Total Net Assets (\$M)	1.76
Options	Expected
Exchange	NASDAQ
Inception Date	10/18/22

Fund Data

Number of Holdings	46
Currency	USD
Price/Earnings Ratio*	20.90
Price/Book Ratio*	2.65
Weighted Avg. Market Cap (\$M)	\$42,156
30-Day SEC Yield *	1.10%
NAV: 52 Week High/Low	\$28.02/\$20.94

*30-Day SEC Yield is based on the most recent 30-day period and reflects the investment income earned after deducting a fund's expenses for the period. This yield does not necessarily reflect the yield that an investor will receive. Distributions may vary from time to time. A weighted harmonic average is used to calculate this metric. Price/Book Ratio is the price of a security divided by the book value per share of the security. Price/Earnings Ratio is the price of a security divided by the last twelve months earnings per share of the security.

Fees and Expenses*

Management Fee	0.45%
Other Expenses	0.01%
Gross Expense Ratio	0.46%
Fee Waivers and Expense Reimbursement	
Net Expense Ratio	0.46%

*Van Eck Associates Corporation (the "Adviser") will pay all expenses of the Fund, except for the fee payment under the investment management agreement, acquired fund fees and expenses, interest expense, offering costs, trading expenses, taxes and extraordinary expenses. Notwithstanding the foregoing, the Adviser has agreed to pay the offering costs until at least February 1, 2025.

Fund Description

VanEck Green Infrastructure ETF seeks to track as closely as possible, before fees and expenses, the price and yield performance of the Indxx US Green Infrastructure-MCAP Weighted Index (IUGIMWT), which is intended to track the performance of those companies that are involved in the production, transmission, or distribution of green energy and/or are engaged in business activities that seek to establish a sustainable infrastructure to facilitate the holistic use of green energy and positively impact the environment.

Top 10 Holdings

Holding Name	Ticker	% of Net Assets
QUANTA SERVICES INC	PWR US	6.59
WASTE MANAGEMENT INC	WM US	6.09
ECOLAB INC	ECL US	5.92
REPUBLIC SERVICES INC	RSG US	5.85
FIRST SOLAR INC	FSLR US	5.78
ENPHASE ENERGY INC	ENPH US	5.57
CLEAN HARBORS INC	CLHUS	5.44
CHENIERE ENERGY INC	LNG US	4.63
DONALDSON CO INC	DCI US	4.48
BORGWARNER INC	BWA US	4.08
Top 10 Total		54.43

These are not recommendations to buy or to sell any security. Securities and holdings may vary.

Performance History: Average Annual Total Returns* (%)

Month End as of 03/31/24	1 MO	3 MO	YTD	1 YR	3 YR	5 YR 10) YR	LIFE 10/18/22
RNEW (NAV)	2.33	-5.39	-5.39	-8.21				-4.80
RNEW (Share Price)	2.30	-5.42	-5.42	-8.21				-4.77
IUGIMWT (Index)	2.32	-5.42	-5.42	-8.08				-4.67
Performance Differential (NAV - Index)	0.01	0.03	0.03	-0.13				-0.13
Quarter End as of 03/31/24	1 MO	3 MO	YTD	1 YR	3 YR	5 YR 10) YR	LIFE 10/18/22
RNEW (NAV)	2.33	-5.39	-5.39	-8.21	-			-4.80
RNEW (Share Price)	2.30	-5.42	-5.42	-8.21				-4.77
IUGIMWT (Index)	2.32	-5.42	-5.42	-8.08				-4.67
Performance Differential (NAV - Index)	0.01	0.03	0.03	-0.13				-0.13

^{*}Returns less than one year are not annualized.

The performance data quoted represents past performance. Past performance is not a guarantee of future results. Investment return and principal value of an investment will fluctuate so that an investor's shares, when redeemed, may be worth more or less than their original cost. Performance may be lower or higher than performance data quoted. Please call 800.826.2333 or visit vaneck.com for performance current to the most recent month ended.

The "Net Asset Value" (NAV) of a Fund is determined at the close of each business day, and represents the dollar value of one share of the fund; it is calculated by taking the total assets of the fund, subtracting total liabilities, and dividing by the total number of shares outstanding. The NAV is not necessarily the same as the ETF 's intraday trading value. Investors should not expect to buy or sell shares at NAV.

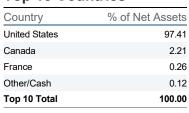
As of March 31, 2024


^{**}Index inception date: 09/27/2022.

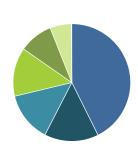
RNEW VanEck Green Infrastructure ETF

Top 10 Countries Sector Weightings

As of	Marc	h 31,	2024
-------	------	-------	------







Index returns are not Fund returns and do not reflect any management fees or brokerage expenses. Certain indices may take into account withholding taxes. Investors can not invest directly in the Index. Index returns assume that dividends have been reinvested.

Indxx US Green Infrastructure - MCAP Weighted Index (IUGIMWT) tracks the performance of those companies that are involved in the production, transmission, or distribution of green energy and/or are engaged in business activities that seek to establish a sustainable infrastructure to facilitate the holistic use of green energy and positively impact the environment.

"Indxx" is a service mark of Indxx and has been licensed for use for certain purposes by the Adviser. The Fund is not sponsored, endorsed, sold or promoted by Indxx. Indxx makes no representation or warranty, express or implied, to the owners of the Fund or any member of the public regarding the advisability of investing in securities generally or in the Fund particularly. Indxx has no obligation to take the needs of the Adviser or the shareholders of the Fund into consideration in determining, composing or calculating the Underlying Indices. Indxx is not responsible for and has not participated in the determination of the timing, amount or pricing of the Fund shares to be issued or in the determination or calculation of the equation by which the Fund shares are to be converted into cash. Indxx has no obligation or liability in connection with the administration, marketing or trading of the Fund.

An investment in the Fund may be subject to risks which include, among others, risks related to investing in green infrastructure companies, green energy companies, environmental services industry, green investing strategy, industrials sector, energy sector, consumer discretionary sector, utilities sector, equity securities, micro-, small- and medium-capitalization companies, market, operational, index tracking, authorized participant concentration, no guarantee of active trading market, trading issues, passive management, fund shares trading, premium/discount risk and liquidity of fund shares, non-diversified and index-related concentration risks, all of which may adversely affect the Fund. Micro-, small- and medium-capitalization companies may be subject to elevated risks.

Investing involves substantial risk and high volatility, including possible loss of principal. An investor should consider the investment objective, risks, charges and expenses of the Fund carefully before investing. To obtain a prospectus and summary prospectus, which contains this and other information, call 800.826.2333 or visit vaneck.com. Please read the prospectus and summary prospectus carefully before investing.

This content is published in the United States for residents of specified countries. Investors are subject to securities and tax regulations within their applicable jurisdictions that are not addressed on this content. Nothing in this content should be considered a solicitation to buy or an offer to sell shares of any investment in any jurisdiction where the offer or solicitation would be unlawful under the securities laws of such jurisdiction, nor is it intended as investment, tax, financial, or legal advice. Investors should seek such professional advice for their particular situation and jurisdiction.

© Van Eck Securities Corporation, Distributor, a wholly-owned subsidiary of Van Eck Associates Corporation | 666 Third Avenue | New York, NY 10017

FUND TICKER: RNEW 800.826.2333 <u>VANECK.COM</u>